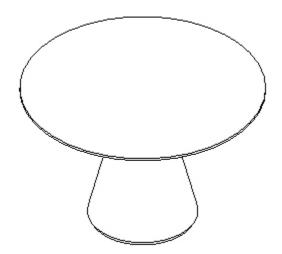


ASSEMBLY INSTRUCTIONS.

OTAGO DINING TABLE 54in ROUND WALNUT

KC-1029-03



THANK YOU FOR YOUR PURCHASE!

PARTS AND HARDWARE.

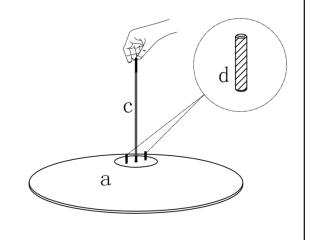
M10*640mm C X 1	∞10*30mm d x 2

M10	∅12*∅25*1.0mm
e x 1	f x 1

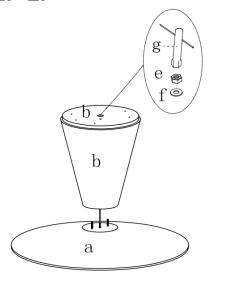
b x 1



STEP 1.



STEP 2.




NOTES.

a x 1

Thank you for purchasing this quality product! Be sure to check all packing material carefully for small part that may have come loose inside the carton during shipping

CAUTION: The item is heavy, assembly should be performed by two people.

STEP 3.



STEP 4.

