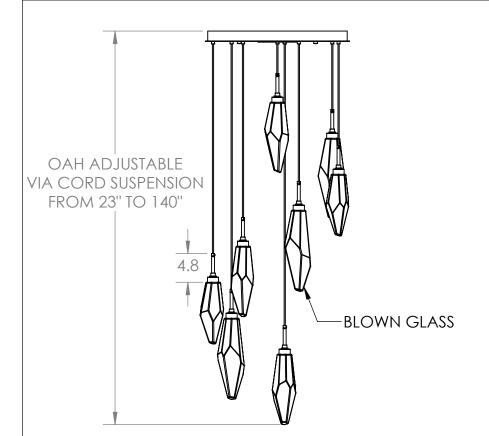
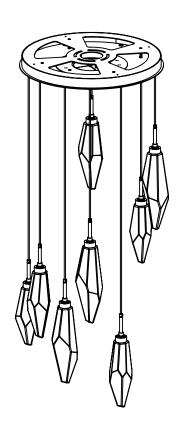
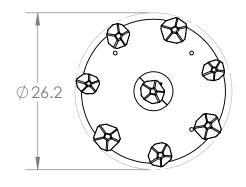
HAMMERTONSTUDIO"

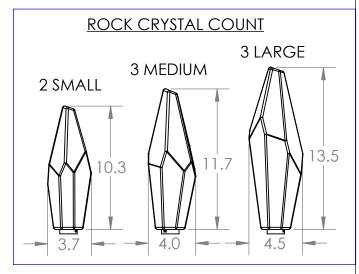
SPECIFICATION DRAWING

Collection: Rock Crystal Product #: CHB0050-08









Visit <u>hammertonstudio.com</u> for product options and specifications.

1/22/2018 B

Mounting Packet: R	Weight(lbs.): 35	Electrical Typ	Electrical Type: LED		CCT: 2700 K	
UL Location: DRY		Elec. Qty:8	Wattage	: 41	Voltage: 120	
Finish: SEE WEB SITE FOR OPTIONS		Source Lume	ens: Up: N/A		Down: 2735	
Top Diffuser: CLOSED		Dimmable: Forward/Reverse Phase to 1%				
Bottom Diffuser: CLOSED GLASS		CRI: 93+	Power Factor: >0.9			
			_			

All fixtures created by Hammerton are handcrafted by artisans. Dimensions may vary up to 7/8".

© Copyright 2017. All rights in design, detail or invention of this drawing are reserved as the property of Hammerton. Any imitation or adaptation without written consent is strictly prohibited.

Hammerton Inc. 217 Wright Brothers Dr. Salt Lake City, UT 84116 (801)973-8095

