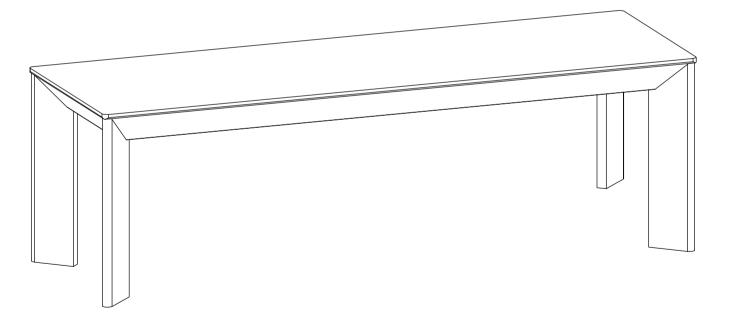


ASSEMBLY INSTRUCTIONS.

ANGLE OAK DINING BENCH LARGE RP-1025-24



THANK YOU FOR YOUR PURCHASE!

PARTS AND HARDWARE.

PART LIST

NO.	DESCRIPTION	IMAGE	QTY
P1.	Тор		1
P2.	Leg		4

HARDWARE LIST

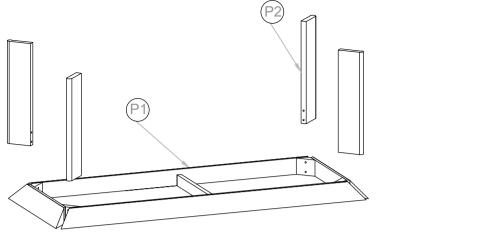
NO.	DESCRIPTION	IMAGE	QTY
H1.	Allen bolt -M8-60MM	Dunnaman	8
H2.	Washer	0	8
Н3.	Allen key-6MM		1

NOTES.

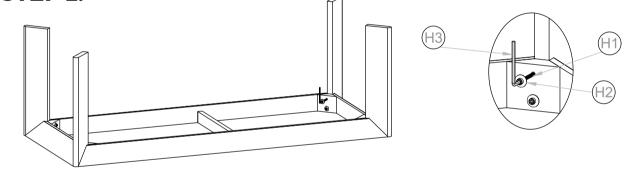
Thank you for purchasing this quality Product! Be srue to check all packing material carefully for small part that may have come loose inside the carton during shipping.

CAUTION: The item is heavy, assembly should be performed by two people.





STEP 2.



STEP 3.

