CONTACT		
-		
ORDERING CODE —		



Canopy **SW WD E26**





DESCRIPTION

WEP Light (Wood Ecological Project) is designed, handcrafted in Argentina and assembled in the USA. A two-sided wood veneer section is fused with a malleable center panel for strength and flexibility to create a work of art in a variety of styles and sizes. A plethora of colors for interior and exterior of the shade are offered. Acoustic WEP lights are offered in multiple shapes and sizes and are NRC rated by a third-party lab for absorption efficiency. The natural recycled wood in many finish options, is complimented by a natural Argentinian lamb's wool inner shade for superior absorption. Factory assembly for most shades.

Due to hand-crafted nature, colors may vary from fixture to fixture and from photo.

HOUSING

- Sustainable, recycled, reconstructed wood veneer
- Factory assembled shades with some exceptions due to size

MOUNTING

- Bayonet black canopy with 108" black cord, field adjustable
- Clarissa 75: 7.47 lbs. - Clarissa 85: 8 15 lbs
- Clarissa A74: 7.36 lbs.
- Clarissa B130: 10.31 lbs.
- Clarissa C140: 15.43 lbs.
- Clarissa D170: 22.04 lbs.

LISTINGS

- ULus listed to UL1598 (suitable for indoor use and dry locations only)
- cUL listed to CSA C22.2 #250.0

CCT AT LIGHT LEVEL (%LF) FOR WARM DIM LED				
%LF	сст			
100%	3000			
50%	2800			
25%	2300			
10%	1900			

1800

5%

ORDERING CO	DDE		LM-79
SERIES	WEP	wep pendant	
TYPE	CLA	clarissa	
SIZE	SIZE 75 75 pendant, 1 x light source 85 85 pendant, 1 x light source A74 pendant, 1 x light source B130 pendant, 2 x light source C1403.5 C140 pendant, 3 x light source D1703.5 D170 pendant, 5 x light source		
LIGHT SOURCE	LE26 ⁴ LLED	E26 socket LED, 1000 lm	
сст	30K 35K 3018 Not applicable to	3000K, static white LED 3500K, static white LED 3000K, dim to 1800K, warm dim LED LE26 option. Do not include in LE26 ordering code.	
CRI	90 ¹ 95 ² Not applicable to	90 CRI, static white 95 CRI, warm dim LE26 option. Do not include in LE26 ordering code.	
MOUNTING OPTION	PBK	canopy, black with black cable	
OUTER SHADE COLOR	ASH BCH BLU EBY GRN GCH PGR PTB RED RED TRC WHT WNG YLW LPT VLT	ash beech blue ebony green grey oak ocher pale green petiribi red rose teracotta white wenge yellow light petrol violet	
INNER SHADE COLOR	ASH BCH BLU EBY GRN GCH PGR PTB RED RED TRC WHT WNG YLW LPT VLT	ash beech blue ebony green grey oak ocher pale green petiribi red rose teracotta white wenge yellow light petrol violet	

ORDERING CODE

Follow the steps to specify your fixture, example WEP - CLA - 85 - LLED - 3018 - 95 - PBK - EBY - RED

NOTES

- 90 CRI for static white only
 95 CRI for warm dimming of
- 2. 95 CRI for warm dimming only.
 2. 95 CRI for warm dimming only.
 3. B130, C140 & D170 available in LE26 light source only.
 4. 15W E26 socket available, use base option code LE26-15.
 5. Assembly required.

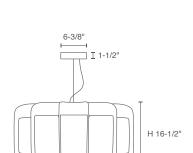
COLOR OPTIONS



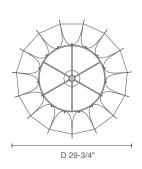


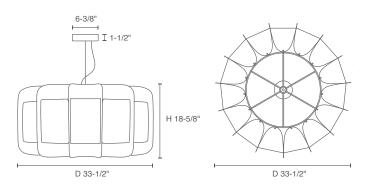
BRUCK

Light Source	LLED - Static White LED	LLED - Warm Dim LED	LE26 - E26 Socket
Performance			
LED	Cree CMT 1420	Luminus CDM-9	Lamp Dependant
Lumens	1150 lm	850 lm	
CCT	3000K or 3500K	3000K to 1800K	
SDCM	2-Step MacAdam Ellipse	3-Step MacAdam Ellipse	
CRI	>90	>95	
Lumen Maintenance	L ₉₀ > 41,500 hours	L ₇₀ > 54,000 hours	
Technical Specs			
Socket Listing	Integrated LED module	Integrated LED module	Medium E26 base socket
	ETLus Listed to UL1598	ETLus Listed to UL1598	ETLus Listed to UL1598
	(Suitable for dry locations only)	(Suitable for dry locations only)	(Suitable for dry locations only)
	cETL Listed to CSA C22.2 #250.0	cETL Listed to CSA C22.2 #250.0	cETL Listed to CSA C22.2 #250.0
Mounting			
Canopy	120-277Vac, 50/60Hz input	120-277Vac, 50/60Hz input	120Vac input
	14.3W, 14.9VA	15.6W, 16.1VA	100W, 100VA (max 100W lamp)
	Tri-mode dimming (Triac, ELV and 0-10V)	Tri-mode dimming (Triac, ELV and 0-10V)	Dimmable (with compatible lamp)
Warranty			
	5 year limited fixture warranty	5 year limited fixture warranty	1 year limited fixture warranty



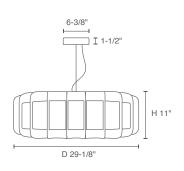
D 29-3/4"

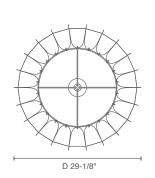




CLARISSA 75

CLARISSA 85

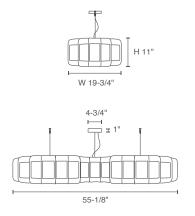


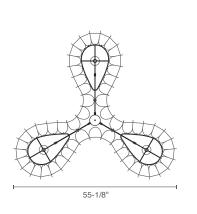


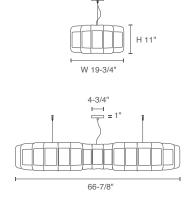
W 19-3/4" 51-1/4"

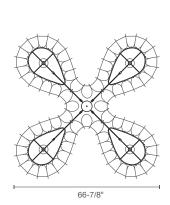
CLARISSA A74

CLARISSA B130









CLARISSA C140

CLARISSA D170