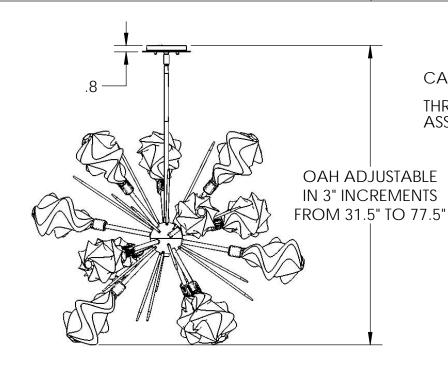
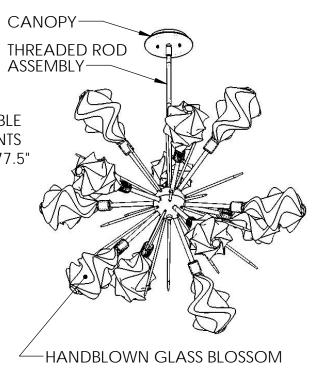
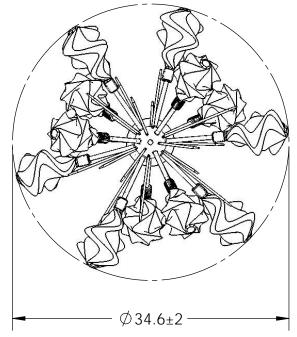
HAMMERTONSTUDIO

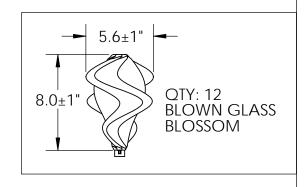
SPECIFICATION DRAWING

Collection: BLOSSOM Product #: CHB0059-0A









ALL DIMENSIONS ARE IN INCHES UNLESS OTHERWISE STATED Visit <u>hammertonstudio.com</u> for product options and specifications.

9/23/2021 (B)

L							
	Mounting Packet: Y	Weight(lbs.): 46	Electrical Typ	rical Type: LED		CCT: 2700/3000 K	
	UL Location: DRY		Elec. Qty:12	Wattag	Wattage: 21 Volta		0
	Finish: SEE WEB SITE FOR OPTIONS		Source Lumens: Ambient: 1565				
	Top Diffuser: CLOSED GLASS		Dimmable: Forward/Reverse Phase To 1%				
	Bottom Diffuser: CLO	SED GLASS	CRI: 93+	Powe	Power Factor: >0.9		

All fixtures created by Hammerton are handcrafted by artisans. Dimensions may vary up to 7/8".

© Copyright 2021. All rights in design, detail or invention of this drawing are reserved as the property of Hammerton. Any imitation or adaptation without written consent is strictly prohibited.

Hammerton Inc. 217 Wright Brothers Dr. Salt Lake City, UT 84116 (801)973-8095

