NM4-RDC

4" M4 Round LED Recessed Downlight

Source: 15W LED 1100lm

Type Project Catalog No. Notes

PRODUCT DESCRIPTION

4" M4 Round LED downlight are ideal for remodel or new constructions in residential and light commercial applications. IC Air-Tight rated luminaires require no housing, making installation easy.

FEATURES

- · No housing required IC Air-Tight rated
- Easy installation for remodel or new construction applications
- · Square trim available for an alternative appearance
- · Quick disconnect allows for extended lengths
- · 2700K or 3000K @ 90+ CRI
- · Triac or ELV dimming
- 5-year limited warranty
- · ENERGY STAR certified
- · cETLus Listed for Wet Locations

SPECIFICATION

Construction: Die-cast aluminum trims available in matte black or matte powder white finish. Optional field changeable square trim is available.

Air Flow Restriction: Luminaire has factory installed gasket to restrict airflow from room into ceiling plenum to <2CFM (cubic feet per minute) in accordance with ASTM-283 Air-Tight requirements.

Clearance: IC rated luminaires are rated for direct contact with insulation (not spray foam insulation), no minimum clearance is required.

Junction Box: Prewired junction box includes quick connect to LED fixtures for ease of installation. Junction box includes four $\frac{1}{2}$ " trade size knockouts and snap on cover with 7" quick connect wire. Luminaire includes $6\frac{1}{2}$ " quick connect wire.

Mounting: No housing is required, two tensions steel spring clips secure luminaire to ceiling. Accommodates ceiling thickness up to $3\sqrt[4]{n}$. New construction frame-in available, see mounting accessories.

ELECTRICAL

Input Voltage: 120V

Lumens / Wattage: 1100lm / 15W Color Temperature: 2700K or 3000K Color Rendering Index: 90+CRI Beam Spread: 37° Narrow Flood

Operating Temp.: 0°C to 25°C ambient temperature

Lifetime: 60,000 hours @ L70

Dimming: Dimmable down to 10% with Triac or ELV <u>Click Here</u> or check complete dimmer list at www.NoraLighting.com in the "Compatibility" page under

"Resources" tab

OPTIONAL TRIM ACCESSORIES

NM4-SDT: Square Baffle Trim for NM4-RDC, Black or White

OPTIONAL MOUNTING ACCESSORIES

NF-R375: New Construction Frame-In
NM2-EW-4: 4' Quick Connect Linkable Extension Cable
NM2-EW-10: 10' Quick Connect Linkable Extension Cable

LABELS AND LISTINGS

- · cETLus Listed for Wet Locations
- ENERGY STAR certified
- · 5-Year Limited Warranty
- · FCC compliant
- Certified to the high efficacy requirements of California Title 24 JA8-2019











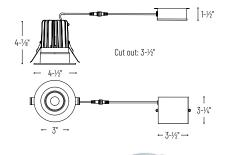




Performance Data			
Part Number	Lumens	CCT	
NM4-RDC27BB	1027lm	2700K	
NM4-RDC27MPW	1086lm	2700K	
NM4-RDC30BB	1086lm	3000K	
NM4-RDC30MPW	1177lm	3000K	

PRODUCT IMAGES AND DIMENSIONS







NM4-SDT Square Baffle Trim

4" M4 Round LED Recessed Downlight

Trim Type	Color Temperature / CRI	Finish
NM4-RDC = 4" Round Downlight	27 = 2700K / 90 CRI	BB = Matte Black
	30 = 3000K / 90 CRI	MPW = Matte Powder White

NM4-RDC Trim Accessories

Accessory Type	Finish
NM4-SDT = Square Baffle Trim	B = Matte Black
	MPW = Matte Powder White

Optional Mounting Accessories

Accessory Type

NF-R375 = New Construction Frame-In Plate
NM2-EW-4 = 4' Quick Connect Extension Cable
NM2-EW-10 = 10' Quick Connect Extension Cable

Example: NM4-RDC30MPW = 4" M4 Round LED Recessed Downlight, 1100lm / 15W, 3000K / 90 CRI, Matte Powder White



NM4-RDC

4" M4 Round LED Recessed Downlight Accessories

Type
Project
Catalog No.
Notes



Square Trim for NM4-RDC

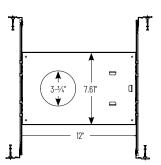
NM4-SDTB Matte Black
NM4-SDTMPW Matte Powder White
Converts the round trim included with
NM4-RDC downlight into a square trim



New Construction Frame-In

NF-R375

For new construction pre-wiring and easier layout planning.





Quick Connect Extension Linkable Cables

NM2-EW-4 NM2-EW-10

4' Cable 10' Cable

Use to extend the length between luminaire and driver enclosure. Can be connected together to create custom lengths. Maximum length between luminaire and driver is 40'.



PHOTOMETRICS

NM4-RDC

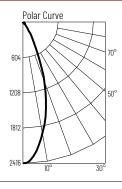
4" M4 Round LED Recessed Downlight

Type
Project
Catalog No.
Notes

Test Information

Test Number: NTR1853R1 Part Number: NM4-RDC27MPW Beam Spread: 36° Narrow Flood Lumens: 1086lm

Wattage: 14.33W Efficacy: 76lpw CCT / CRI: 2700K / 90 CRI Spacing Criteria (0°-180°): 0.60 Spacing Criteria (90°-270°): 0.58



Distance from Luminaire	FC at Nadir	Beam Diameter
4'	151fc	2'-7"
6'	67.1fc	3'-11"
8'	37.8fc	5'-2"
10'	24.2fc	6'-6"
12'	16.8fc	7'-10"

Zonal Lumen Summary

,		
Zone	Lumens	% Luminaire
0-30	884	81.4
0-40	988	90.9
0-60	1061	97.7
0-90	1086	100
90-180	0	0
0-180	1086	100
· · · · · · · · · · · · · · · · · · ·		

Candela Table

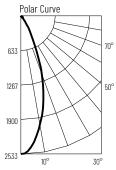
canadia rabio		
Vertical Angles	Candela	
0	2416	
5	2227	
15	1481	
25	596	
35	163	
45	48	

Test Information

Test Number: NTR1855R1 Part Number: NM4-RDC30MPW Beam Spread: 37° Narrow Flood

Lumens: 1177lm Wattage: 14.41W Efficacy: 82lpw

CCT / CRI: 3000K / 90 CRI Spacing Criteria (0°-180°): 0.62 Spacing Criteria (90°-270°): 0.6



Illuminance at a Distance

Distance from Luminaire	FC at Nadir	Beam Diameter
4'	158fc	2'-8"
6'	70.4fc	4'
8'	39.6fc	5'-5"
10'	25.3fc	6'-8"
12'	17.6fc	8'-1"

Zonal Lumen Summary

	,	
Zone	Lumens	% Luminaire
0-30	954	81
0-40	1068	90.8
0-60	1149	97.6
0-90	1177	100
90-180	0	0
0-180	1177	100

Candela Table

Vertical Angles	Candela
0	2533
5	2386
15	1610
25	660
35	187
45	52

Finish Multiplier

Finish: Black (x0.93), Matte Powder White (x1.0)

