


# **ASSEMBLY INSTRUCTIONS.**

**REED SIDEBOARD NATURAL** 

BZ-1108-24



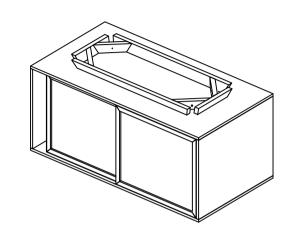
THANK YOU FOR YOUR PURCHASE!

## **PARTS & HARDWARE.**

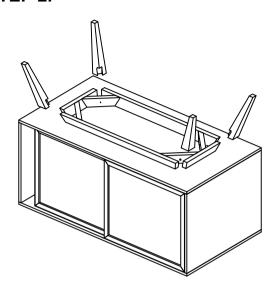
#### **PART LIST**

NO	. DESCRIPTION	IMAGE	Qty
A.	SIDEBOARD		1
В.	LEG	<b>1</b>	4

# STEP 1.



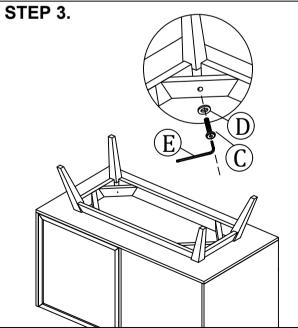
#### STEP 2.



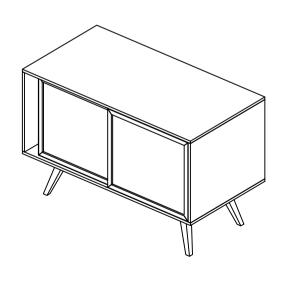
## **HARDWARE LIST**

C.	Allen Bolt 6 x 16 mm	4
D.	Flat Washer 8mm	4
E.	Allen Key 4mm	1





#### STEP 4.



# NOTES.

Thank you for purchasing this quality product! Be sure to check all packing material carefully for small part that May have come loose inside the carton during shipping.

**CAUTION:** The Item is heavy, assembly should be performed by two people.