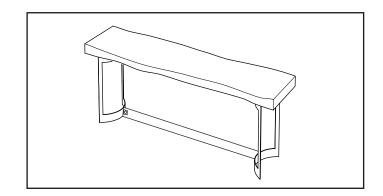
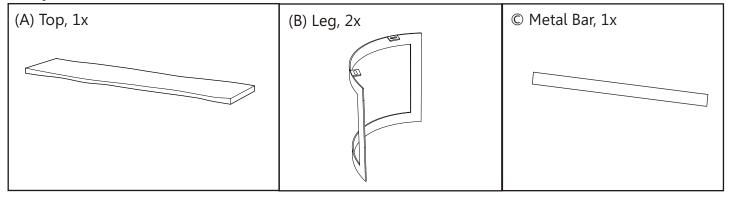


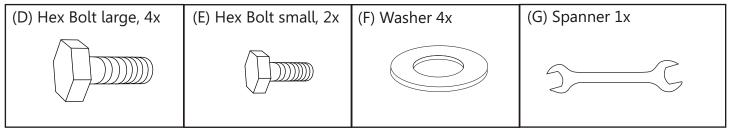
BENT CONSOLE TABLE SMOKED VE 1041-03 ASSEMBLY INSTRUCTIONS



Components:



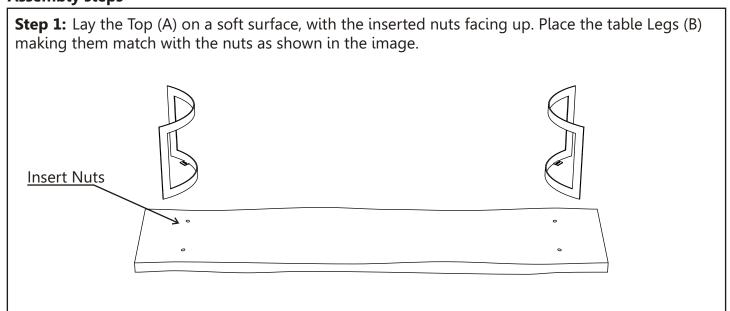
Hardware and tools:

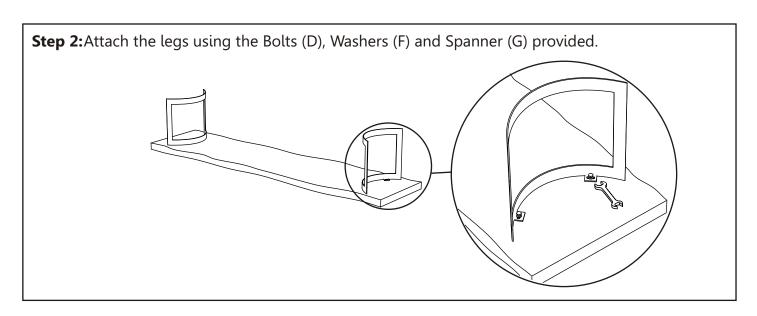


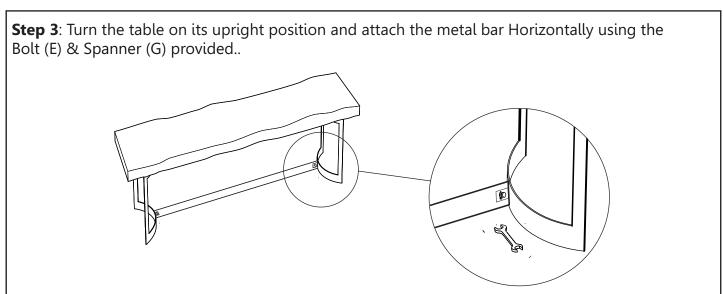
Before beginning:

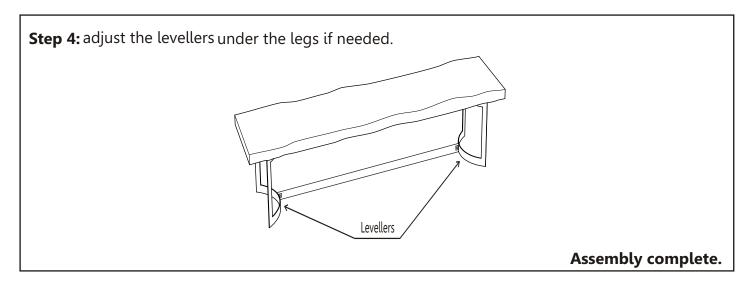
- Ounpack all parts and hardware to ensure you have all needed components for assembly.
- ° Read this guide cover to cover before beginning assembly.
- ° Have 2 adults on hand for assembly.
- ° Assemble on a padded, non-marring surface.
- ^o Save all packaging until finish.

Assembly steps









Care Instructions:

- O Do not clean furniture with harsh cleansers or polish.
- ° Do not put hot items directly on furniture surface.
- ° Do not put furniture in direct sunlight.
- ° Not for commercial use. For residential use only.
- ° Dust and pick up spills with a clean, non-colored, lint-free cloth.
- ° Stains may be removed with mild soap and damp cloth.