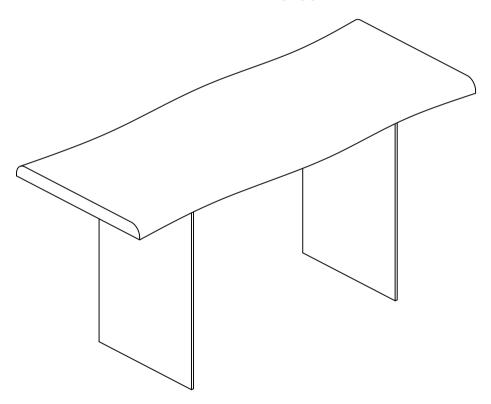


# **ASSEMBLY INSTRUCTIONS.**

**HOWELL DESK** 

VE-1116-03



THANK YOU FOR YOUR PURCHASE!

## PARTS AND HARDWARE.

#### **PARTS LIST**

NO.	DESCRIPTION	IMAGE	Q'TY
P1	TABLE TOP	1	1
P2	METAL BASE		2

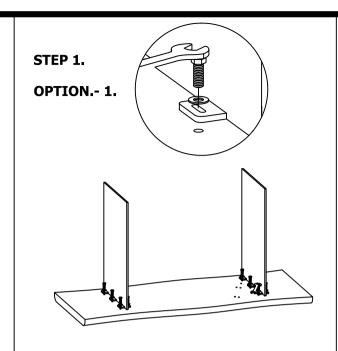
#### **HARDWARES LIST**

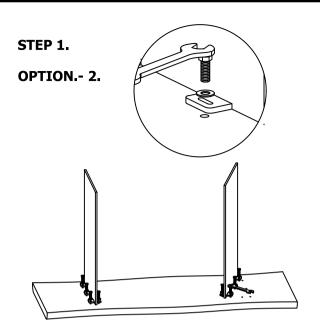
NO.	DESCRIPTION	IMAGE	Q'TY
H1	HEX BOLT	•	12
H2	SPANNER		1
Н3	WASHER	0	12

### NOTES.

Thank you for purchasing this quality product! Be sure to check all packing material carefully for small part that may have come loose inside the carton during shipping.

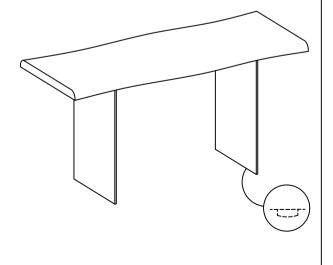
CAUTION: The item is heavy, assembly should be performed by two people.





STEP 2.

OPTION.- 1.



STEP 2.

OPTION.- 2.

