

QUOIZEL.

Installation Guide For Styles Medium Floating Flush Mount





△ Warnings and Cautions

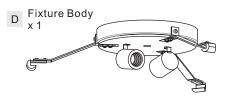
Turn off the electricity at the circuit breaker before installation. Consult a licensed electrician if in doubt about installation.

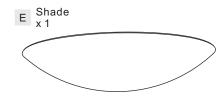
Turn off power to the fixture and allow the bulbs to cool before replacing.

Package Contents

Preparation: Identify and inspect all parts before beginning the installation.

Missing or damaged parts? Contact your original place of purchase.





PARTS BAG

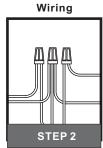
C Outlet Box Screw x 2

B Wire Connector x 3

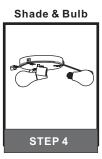
Note: Shade shape is for illustration purpose only. Your shade shape may vary from illustration.

Table of Contents







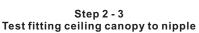


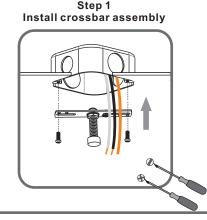
STEP1

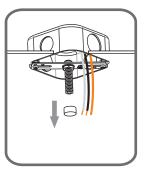


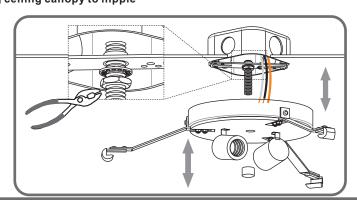
-2

-









©2019 QuoizelInc.

visit us on-line at www.quoizel.com

Released Date: 2019-07-29

