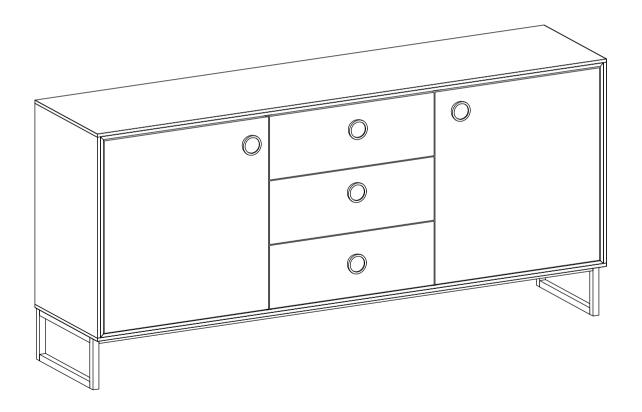


# **ASSEMBLY INSTRUCTIONS.**

**HEATH SIDEBOARD** 

RP-1003-24



THANK YOU FOR YOUR PURCHASE!

## PARTS AND HARDWARE.

#### **PART LIST**

NO.	DESCRIPTION	IMAGE	QTY
1.	Structure		1
2.	Leg		2

### **HARDWARE LIST**

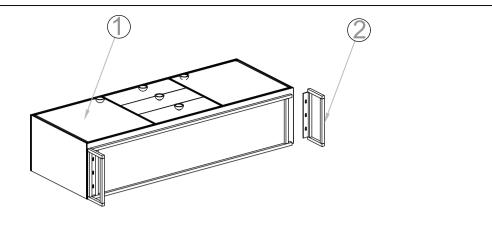
NO.	DESCRIPTION	IMAGE	QTY
3.	Allen bolt -M6-16MM		6
4.	Washer	0	6
5.	Allen key-4MM		1

### NOTES.

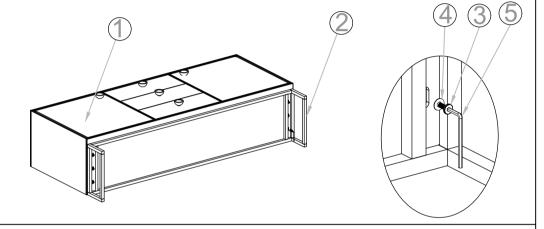
Thank you for purchasing this quality product! Be sure to check all packing material carefully for small part that may have come loose inside the carton during shipping.

**CAUTION**: The item is heavy, assembly should be performed by two people.





STEP 2.



STEP 3.

