

### **DESCRIPTION**

WEP Light (Wood Ecological Project) is designed, handcrafted in Argentina and assembled in the USA. A two-sided wood veneer section is fused with a malleable center panel for strength and flexibility to create a work of art in a variety of styles and sizes. A plethora of colors for interior and exterior of the shade are offered. Acoustic WEP lights are offered in multiple shapes and sizes and are NRC rated by a third-party lab for absorption efficiency. The natural recycled wood in many finish options, is complimented by a natural Argentinian lamb's wool inner shade for superior absorption. Factory assembly for most shades.

Due to hand-crafted nature, colors vary from fixture to fixture and from photo.

### **HOUSING**

- Sustainable, recycled, reconstructed wood veneer
- Factory assembled shades with some exceptions due to size

### MOUNTING

- Bayonet with 108" cord, field adjustable
- Optional track mounting options: Global Trac Systems, GEO track, ECO track / HALO® Power Trac track, and Zonyx track.
- Victoria 75: 4.40 lbs.
- Victoria 95: 6.60 lbs.
- Victoria 110: 11.50 lbs.

### LISTING

- ULus listed to UL1598 (suitable for indoor use and dry locations only)
- cUL listed to CSA C22.2 #250.0

#### CCT AT LIGHT LEVEL (%LF) FOR WARM DIM LED

%LF	сст
100%	3000
50%	2800
25%	2300
10%	1900
5%	1800

## ORDERING CODE

ORDERING CO	DE	
SERIES	WEP	wood shade
TYPE	VIC	victoria
SIZE	75	75 pendant, 1 x light source
	95 <sup>1</sup> 110 <sup>1</sup>	95 pendant, 1 x light source 110 pendant, 1 x light source
LICHT COURCE		
LIGHT SOURCE	LLED	LED, 985 lm
	LE26 <sup>2</sup>	E26 socket
ССТ	30K 35K	3000K, standard white LED
	3018	3500K, standard white LED 3000K, dim to 1800K, warm dim LED
		LE26 option. Do not include in LE26 ordering code.
CRI	90³	90 CRI, standard white
	954	95 CRI, warm dim
MOUNTING OPTION		LE26 option. Do not include in LE26 ordering code.
MOUNTING OPTION	PBK	canopy, black with black cable
	PMC PWH	canopy, matte chrome with black cable canopy, white with white cable
	ECOHBK	ECO/HALO black with black cable
	ECOHMC	ECO/HALO matte chrome with black cable
	ECOHWH	ECO/HALO white with white cable
	ECOJBK	JUNO black with black cable
	ECOJMC	JUNO matte chrome with black cable
	ECOJWH	JUNO white with white cable
	GEOBK	GEO black with black cable
	GEOMC	GEO matte chrome with black cable
	GEOWH	GEO white with white cable
	ZONMC	Zonyx matte chrome with black cable
OUTER	ASH	ash
SHADE	BCH	beech
COLOR	BLU	blue
	EBY	ebony
	GRN	green
	GYO OCH	grey oak
	PGR	ocher pale green
	PTB	petiribi
	RED	red
	ROS	rose
	TRC	teracotta
	WHT	white
	WNG	wenge
	YLW	yellow
	LPT	light petrol
	VLT	violet
INNER	ASH	ash
SHADE	BCH BLU	beech blue
COLOR	EBY	ebony
	GRN	green
	GYO	grey oak
	OCH PGR	ocher
	PTB	pale green petiribi
	RED	red
	ROS	rose
	TRC WHT	teracotta white
	WNG	wenge
	YLW	yellow
	LPT	light petrol
	VLT	violet

### ORDERING CODE

Follow the steps to specify your fixture, example: WEP - VIC - 110 - LLED - 30K - 90 - PBK - ROS - WHT

### NOTES

- 1. 95 and 110 available in pendant mounting only
- 2. 15W E26 socket available, use base option code LE26-15.
- 3. 90 CRI for standard white only.
- 4. 95 CRI for warm dimming only.

### **COLOR OPTIONS**



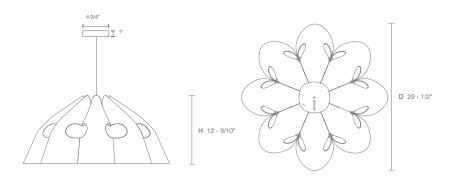


**B**RUCK


Light Source	LLED - Standard White LED	LLED - Warm Dim LED	LE26 - E26 Socket
Performance			
LED	Cree CMT 1420	Luminus CDM-9	Lamp Dependant
Lumens	985 lm	730 lm	
CCT	3000K or 3500K	3000K to 1800K	
SDCM	2-Step MacAdam Ellipse	3-Step MacAdam Ellipse	
CRI	>90	>95	
Lumen Maintenance	L90 > 41,500 hours	L70 > 54,000 hours	
Technical Specs			
Socket Listing	Integrated LED module	Integrated LED module	Medium E26 base socket
	ETLus Listed to UL1598	ETLus Listed to UL1598	ETLus Listed to UL1598
	(Suitable for dry locations only)	(Suitable for dry locations only)	(Suitable for dry locations only)
	cETL Listed to CSA C22.2 #250.0	cETL Listed to CSA C22.2 #250.0	cETL Listed to CSA C22.2 #250.0
Mounting			
Wall	120-277Vac, 50/60Hz input	120-277Vac, 50/60Hz input	120Vac input
	13W	13W	100W, 100VA (max 100W lamp)
	0-10V dimming to 10%	0-10V dimming to 10%	Dimmable (with compatible lamp)
	•	•	•
Warranty			
	5 year limited fixture warranty	5 year limited fixture warranty	1 year limited fixture warranty

PH: 714.259.9959 FAX: 714.259.9969

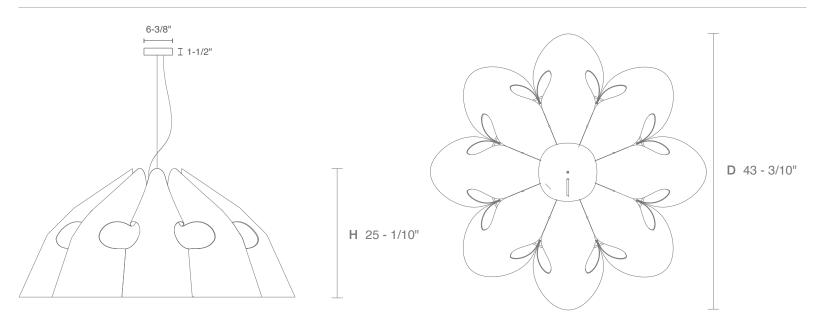
# PRODUCT DIMENSIONS



**VICTORIA 75** 



**VICTORIA 95** 



VICTORIA 110