

ASSEMBLY INSTRUCTIONS.

MEDICI SIDEBOARD ER-2011-07

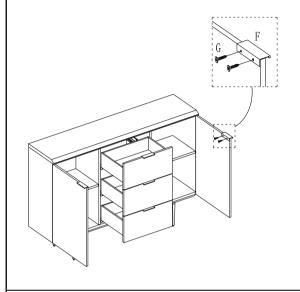


THANK YOU FOR YOUR PURCHASE!

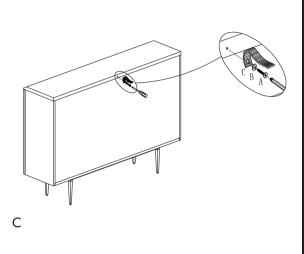
PARTS AND HARDWARE.

1. CABINET x 1	SCREW DRIVER (NOT INCLUDED)
A. SCREW M4*16 x 1	B. FLAT WASHER DIA 12MM x 2
C. ANTI PRERVENTION DEVICE x 1	D. WALL FIXING DEVICE x 1
E. SCREW M4*25 x 1	F. HANDLE x 5
G. SCREW M4*12 x 10	

STEP 1.



STEP 2.

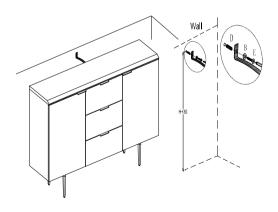


NOTES.

Thank you for purchasing this quality product! Be sure to check all packing material carefully for small part that may have come loose inside the carton during shipping.

CAUTION: The item is heavy, assembly should be performed by two people.

STEP 3.



STEP 4.

