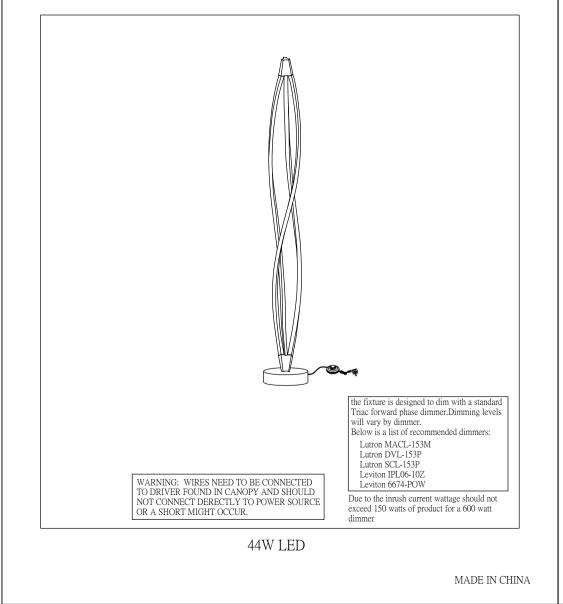


PRODUCT NAME : Cyclone ITEM NUMBER: E41398-11MW

Please consult your electrician for hanging fixture and wiring.



IMPORTANT: Turn off the power at the main fuse or circuit breaker box before starting installation

 \bigcirc

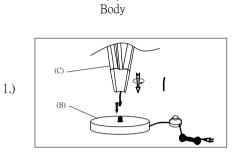
(C)

(B)

(A)

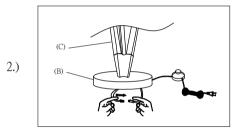
(A) Mounting Bracket



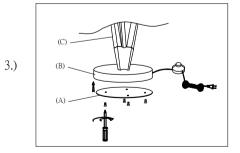


(C)

Step.1: Remove Bracket (A) from fixture and install to electrical box.



Step.2: Wire fixture to wires in outlet box. Install Green wire to Ground Screw.



Step 3: Adjust wire length to desired hanging height. Install Canopy (B) to Bracket (A) and tighten screws at the ends of canopy to secure.

Cleaning & Care: Clean with soft cloth and a mild detergent. Do not use abrasive cleaner. Page 2 of (2)