
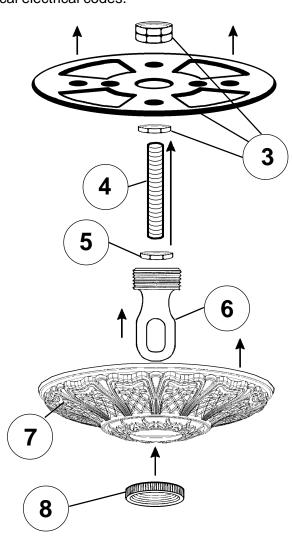
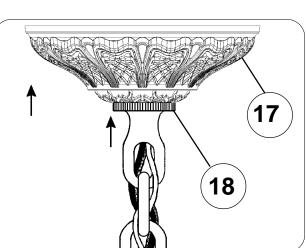
#### **Instructions for electrician STEPS 2 - 18**

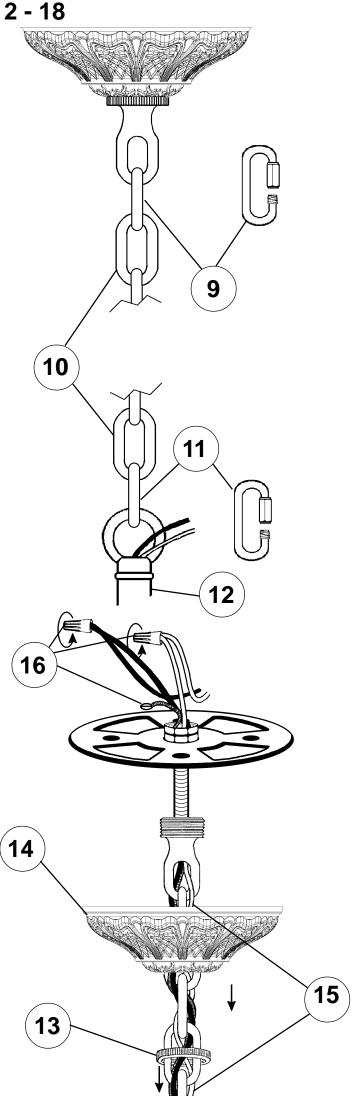
WARNING: THIS LUMINAIRE MUST BE MOUNTED OR SUPPORTED INDEPENDENTLY OF AN OUTLET BOX.



All electrical components must be installed by a licensed electrician in accordance with the National Electric Code and the appropriate local electrical codes.







### **CHANDELIER 5686-**

(Finish Option) (Trim Option)

**TRIM DIAGRAM** 



| T | HIS DESIGN IS THE PROPRIETARY TRADEDRESS/TRADEMARKOF SCHONBEK WORLDWIDE LIGHTING INC. Diameter: 39" Body Length: 48-1/2" Hanging Weight: 70 lbs.

# **SCHONBEK**®

See diagram on back page Follow steps in exact order Save this trim diagram for future reference



#### **IMPORTANT**

Person who opens carton should record the following information for future service.

# \_\_\_\_\_ Four-digit number on outside of carton. PACKER # \_\_\_\_\_ See crystal package label.

ORDER #

\_\_\_\_ See crystal package label.

# Instructions for crystal trimming STEPS 19 - 37

