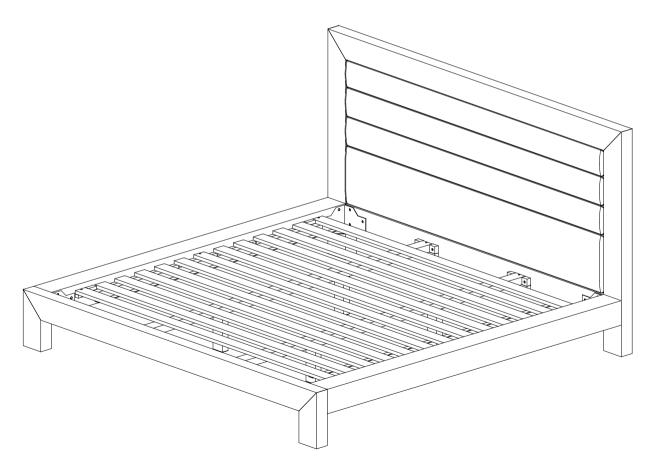


ASSEMBLY INSTRUCTIONS.

ASHCROFT KING BED ZT-1031-25



THANK YOU FOR YOUR PURCHASE!

PARTS AND HARDWARE.				
PART LIST				
NO.	DESCRIPTION		IMAGE	Q.ty
P1	HEADBOARD			01
P2	FOOTBOARD			01
P3	SIDERAILS			02
P4	SUPPORT BAR			02
P5	SUPPORT LEGS			04
P6	SLATS			01
HARDWARE LIST				
H1	Bolts	M6x20		24
H2	Bolts	M6x40		08
Н3	Lock Washer	M8		32
H4	Plate Washer	M8xØ16	0	32
H5	Allen Key	K4		01
Н6	Screw	Ø4 x 30	(8)************************************	10
H7	Iron Plate			04
NATE				

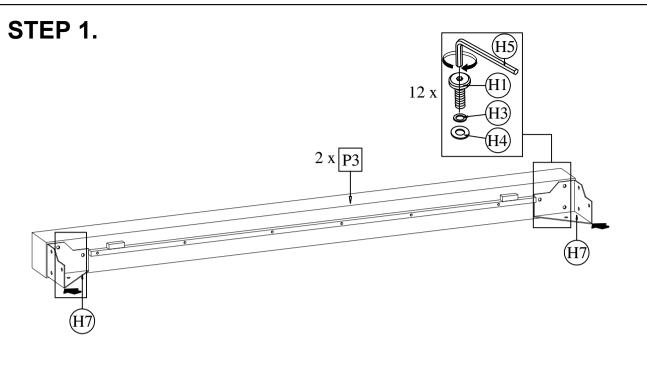
NOTES.

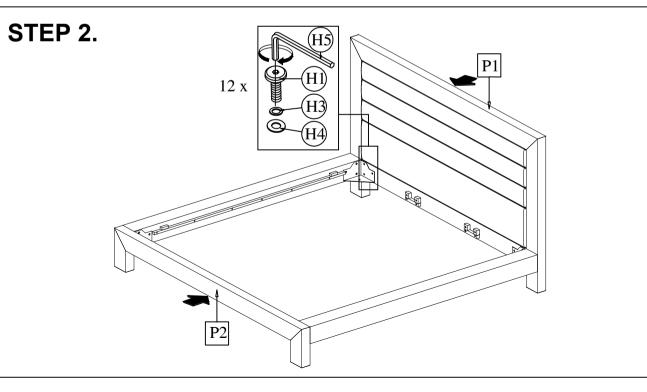
Thank you for purchasing this quality product!

Be sure to check all packing material carefully for small part that may have come loose inside the carton during shipping.

CAUTION:

The item is heavy, assembly should be performed by two people.





STEP 3. 08 x x 04 STEP 4. FINISH. 06 x