

BRIO 14

120V PENDANTS

location:

SPECIFICATIONS:

DESCRIPTION

Cord-hung, cable-hung or stem-mount pendant with handcrafted glass diffuser.

LAMPING

Standard: 75W A19 120V incandescent, suitable for dimming, not included. CFL: 18W 4-Pin CFL with non-dimming electronic ballast. 120V, lamp not

GU24 CFL: Self-ballasted GU24 lampholders. 18W max, 120V, lamp not included. LED: 10W GU24 LED Lamp 120V, dimmable, included.

DIFFUSER

Shade shall be handcrafted glass of various decors. 13.75" Dia. x 6.875" H Opening sizes: 42mm top.

SUSPENSION

Cord-hung: 10' SVT-type cord, complete with 5" decorative sleeve at the socketholder. Jacket coordinates with metal finish. Available on 1, 3 or 6 light canopies, shown on next page. Plated stamped steel construction. Bronze or Satin Nickel.

Cable-hung: 1x 10' aircraft-quality stainless steel cable support with 10' AWMtype cord. Jacket coordinates with metal finish. 5" Dia. dome canopy is plated stamped steel. Bronze or Satin Nickel.

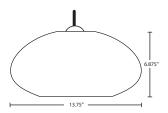
Stem-mount: 4 connectable stem sections (3", 6", 12" and 18" lengths), 10' max. 5" Dia. canopy (with swivel) and stem sections are plated steel. Bronze or Satin Nickel.

MOUNTING

Installs directly to a 4" octagonal ceiling box. Suitable for sloped ceilings.

LABELS

UL or ETL Listed. Suitable for Damp Locations (interior use only). Consult factory concerning lower wattage labeling for energy requirements.





BRIO 14 SHOWN IN SILVER FOIL (4345SF) WITH STEM PENDANT





For ordering information, see next page

All dimensions provided are nominal.
Allowance must be made for dimensional tolerance in handcrafted glasses.

REV 10/14



BRIO 14

120V PENDANTS

ORDERING:

CONNECTION -	GLASS OPTIONS	- LAMP OPTIONS	- METAL FINISH -	OPTIONS
Cord Fixture	462702 10" Smoke	(blank) 60W A19 Incan	BR Bronze	L 15' cord
1JC 1 Lt. Dome	462761 10" Clear	EDI 40W Edison	SN Satin Nickel	LW Low wattage
1JT 1 Lt. Flat	462782 10" Amber	PLU 11W Plumen		labeling
Cable Fixture 1KX 1 Lt. Dome				
Stem Fixture 1TT 1 Lt. Flat		_	Ex. 1JT-462702-SN	
III I LL. FIAL			/ave 10 Pendant v atin Nickel Finish	,

LED 120V PENDANTS:

- Internal driver integrated in the lamp, GU24 base
- Total power of only 10 watts
- Dimmable with a standard dimmer
- Rated life: 30,000 hours
- Frosted acrylic diffuser
- 800 lumens
- CCT: 2800° Kelvin
- CRI: 80+

ACCESSORIES:

ADDITIONAL STEM SECTIONS:

Additional connecting stems are available to increase overall length, up to 10' max. Telescoping adjustable section allows up to 3" movement.

T20A-SN or **T20A-BR** Adj. Section **T203-SN** or **T203-BR** 3" Section **T206-SN** or **T206-BR** 6" Section **T212-SN** or **T212-BR** 12" Section **T218-SN** or **T218-BR** 18" Section

LONGER CORD LENGTHS:

Longer cord length of 15' available. Add an "L" to the end of the item number, i.e. 1JC-169707-SNL.

CORD SLEEVES:

If concealing the cord is desired, order our 0.25" dia. metal sleeves. Each sleeve is 18" long and may be field cut.

T118-SN Satin Nickel T118-BR Bronze

STEMHOOKS:

Suspension hooks allow cord drops to be placed wherever desired. Suitable for sloped ceilings.

T103BR Bronze T103SN Satin Nickel

HOW TO ORDER A MULTILIGHT FIXTURE

To order, simply place the 3 character multilight code (shown to the right) as the cord fixture option:

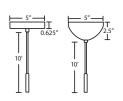
Example: 3BC-493007-SN

3 Light round, Copa Opal glass, Satin Nickel finish

Project Information:

PENDANT OPTIONS:

MONOPOINT PENDANT CANOPY



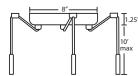
- Flat or Dome Canopy styles. Dome style allows adjustment without cutting cord.
- Suitable for sloped ceilings
- Cord: 10' SVT, 5" sleeve at socketholder (V Series utilizes SJT-type)
- · Bronze or Satin Nickel

3BB or 3JB 3 LIGHT LINEAR CANOPY



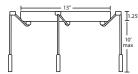
- 2x stemhooks included
- Suitable for sloped ceilings
- Cords: 10' SVT, 5" sleeve at socketholder
- · Bronze or Satin Nickel

3BC or 3JC 3 LIGHT ROUND CANOPY



- 3x stemhooks included
- 1.25" Suitable for sloped ceilings
 - Cords: 10' SVT. 5" sleeve at socketholder
 - Bronze or Satin Nickel

3BW or 3JW 3 LIGHT LARGE ROUND CANOPY



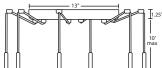
- 3x stemhooks included
- 1.25" Suitable for sloped ceilings
 - Cords: 10' SVT, 5" sleeve at socketholder
 - Bronze or Satin Nickel

3BV or 3JV 3 LIGHT BAR CANOPY



- Some offset installation possible
- Suitable for sloped ceilings
- Cords: 10' SVT, 5" sleeve at socketholder
- Bronze or Satin Nickel

6BC or 6JC 6 LIGHT ROUND CANOPY



- 6x stemhooks included
- Suitable for sloped ceilings
- Cords: 10' SVT, 5" sleeve
- Bronze or Satin Nickel

CABLE-HUNG PENDANT



- 1x 10' aircraft-quality stainless steel cable
- Suitable for sloped ceilings
- 1x lampholder
- 4-pin CFL options available
- Cord: 10' AWM-type provided
- Bronze or Satin Nickel

STEM PENDANT



- Swivel at canopy, suitable for sloped ceilings
- Includes telescoping section plus 4 connectable stem sections, (1x 3", 1x 6", 1x 12", 1x 18"), 10' max
- Bronze or Satin Nickel