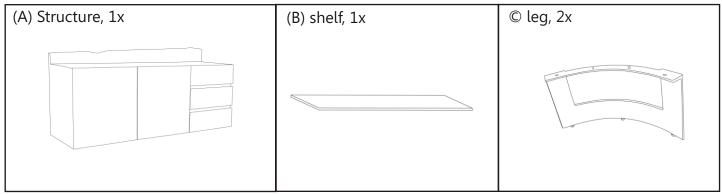
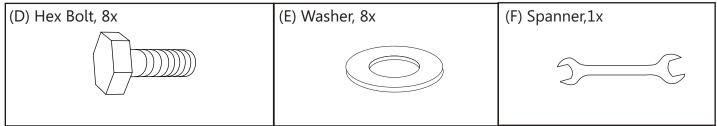


BENT SIDEBOARD SMOKED VE 1040-03 ASSEMBLY INSTRUCTIONS

Components:



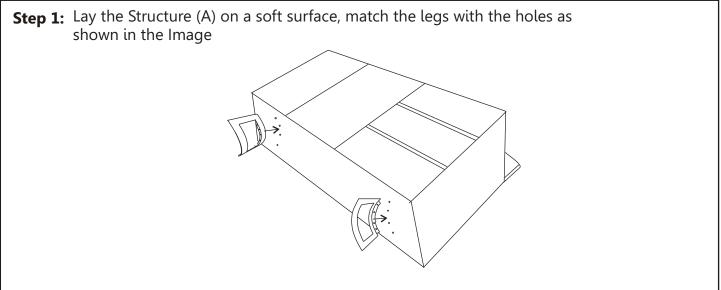
Hardware and tools:

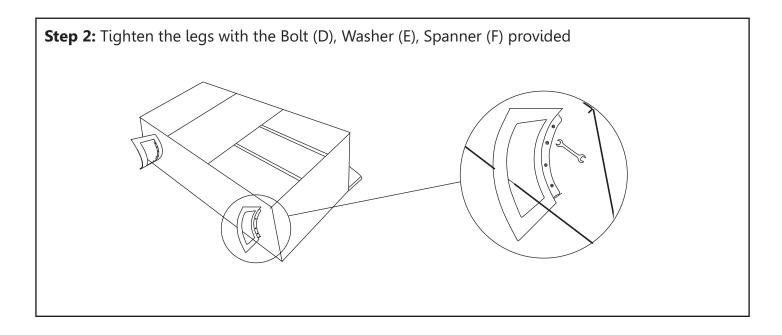


Before beginning:

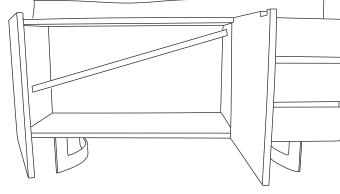
- ^o Unpack all parts and hardware to ensure you have all needed components for assembly.
- ^o Read this guide cover to cover before beginning assembly.
- ^o Have 2 adults on hand for assembly.
- ^o Assemble on a padded, non-marring surface.
- ^o Save all packaging until finish.

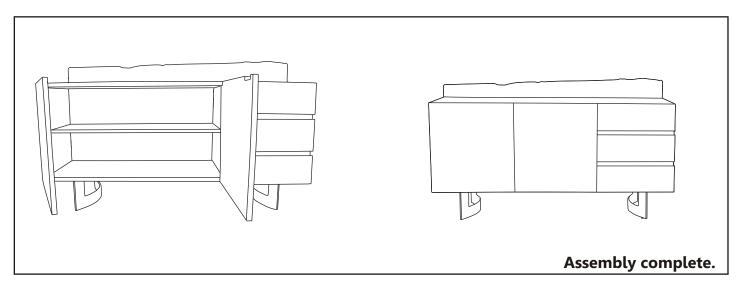
Assembly steps





Step 3:Turn the sideboard to its Right position ,place the Shelf (B) by tilting it diagonally as shown in the image.





Care Instructions:

- ° Do not clean furniture with harsh cleansers or polish.
- ° Do not put hot items directly on furniture surface.
- ° Do not put furniture in direct sunlight.
- ° Not for commercial use. For residential use only.
- ^o Dust and pick up spills with a clean, non-colored, lint-free cloth.
- ° Stains may be removed with mild soap and damp cloth.