
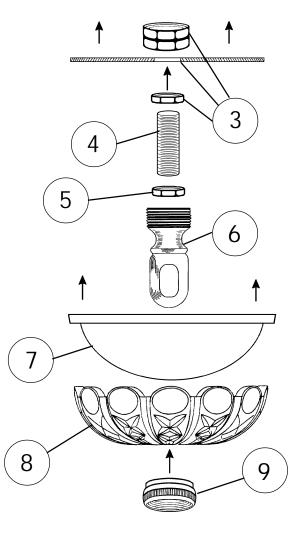
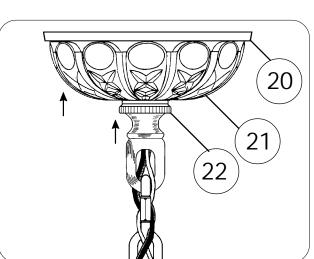
Instructions for electrician STEPS 2 - 22

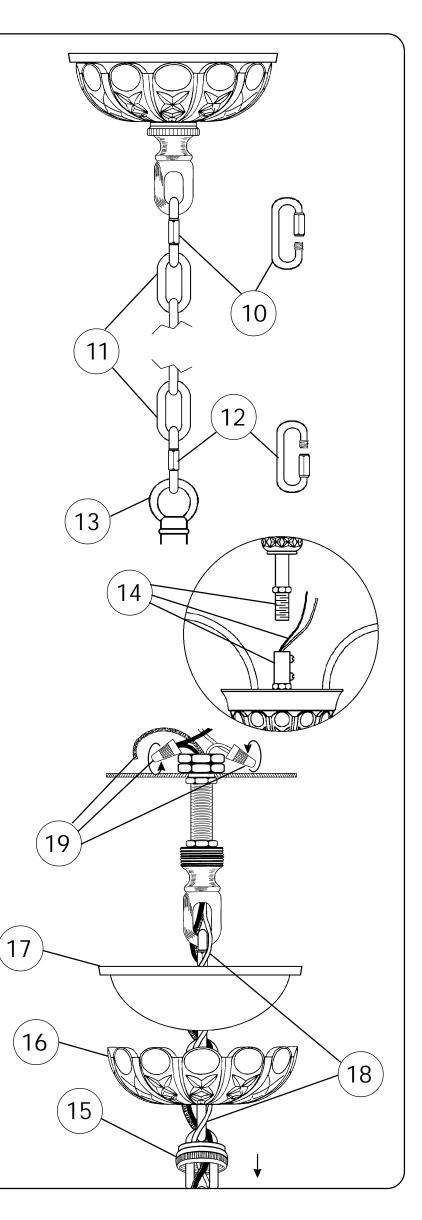
WARNING: THIS LUMINAIRE MUST BE MOUNTED OR SUPPORTED INDEPENDENTLY OF AN OUTLET BOX.




All electrical components must be installed by a licensed electrician in accordance with the National Electric Code and the appropriate local electrical codes.







CHANDELIER 3660-____S TRIM DIAGRAM



SCHONBEK®

See diagram on back page Follow steps in exact order Save this trim diagram for future reference

	1 \ /	IMPORTANT o opens carton should record the g information for future service.
←	CODE # PACKER # ORDER #	Four-digit number on outside of carton. See crystal package label. See crystal package label.

SCHONBEK IS A WORLD LEADER IN CHANDELIER DESIGN. PATENTS INCLUDE: #D5,404,285,#D338,278 & #D345,815

